Fashionable Masks Veile Denizens



#### Copyright © 2019 by Connor Karon

#### All Rights Reserved

Cover Design by Connor Karon Book Design by Connor Karon

No part of this book may be reproduced in any form or by any electronic or mechanical means including information storage and retrieval systems, without permission in writing from the author. The only exception is by a reviewer, who may quote short exerpts in a review.

This book is a work of fiction. Names, characters, techniques, places, and incidents either are products of the author's imagination or are used fictitiously. Any resemblance to actual persons, living or dead, events, or locales is entirely coincidental.

Printed in the United States of America

First Printing: February 2019

## $\sim$ Dedication $\sim$

To the friends I've found, the lovers I've lost, and the companions I've made

If life should take everything from me, I have six shoulders and two wings to lean on

# Sable of Contents

ChapterI & Standard Designs Features

ChapterII & Workable Materials Regional Materials Mask Interiors

ChapterIII > Famílial Markings Engravings Personalizations

Epilogue → Maintenance/Care → Taboos → Examples





Whether you have finally outgrown your first mask, recieved irreparable damage to an inherited mask, or simply need something new, this book will help.

# Sotable designs and features S The following are common designs for career oriented masks (in order of appearance)

Non-specific -Odd jobs, Day laborer Beautician -Elíxír Salesman, Pharmacíst Guard -City Officials, Watchmen

Miner -

Prospector, Jem Hunter Chirugreon -Surgeon, Reconstructor

Poet -

Educator, Entertainer, Bard Tracker -

Reconnaisance, Bounty-hunter Vanguard -

Sworn protector, Warrior Captain and Midshipman -Airship Crewmembers, Traders

Assorted Hunter -Hunter, Taxedirmist

Grave Keep -

Mortician, Grief counselor



- Most Decoration Room
  - Lacks FeaturesSímple

Non-specific

- Makeup Canvas

- Statuesque

- Clean



Beautician


- Metal Helmet

- Mouth Guard

- Good View

Guard





- Hard Stone

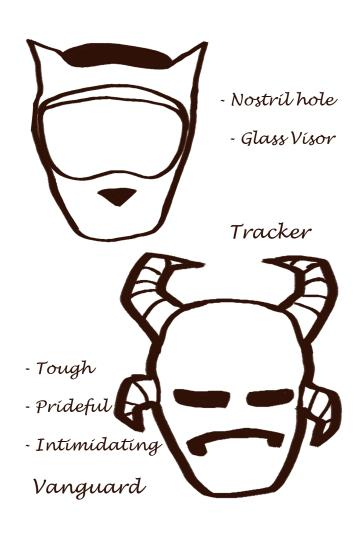
- Protective

- Unique Shape

Miner





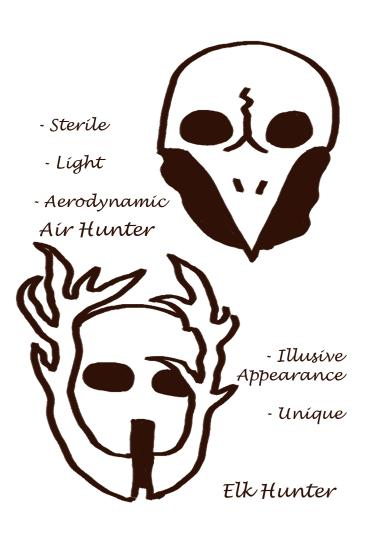








Lake Hunter





- Macabre
  - Unique

Grave Keep

# The Functionality

Consider your passions, what it is that you intend to pursue, and the practicality of each.

The demands of your work should effect (but not determine) your final decision.





With a better understanding of what your new mask will look like, the following will detail acessible materials to work with, and where to find them.

## 🗩 Mask making materials 🚄

- Wood - Silver

- Clay - Gold

- Stone - Gems

- Metals - Bone

- Cloth - ETC.

To spare yourself the costs of importing one or all of the materials you need, it's important to know the home of said resources.

The Forest of Lyko-Produces the most lumber of any civilization in Veile

Additionally, many beasts and elk reside within the woods, Ample means of procuring Bone

Sydor Fortress-The mountainous city's quarry is perfect for Clay/Stone deposits Orethe-Home of the smithing guild, best place to find any raw metals

The Markets of Teyloy-Where fine Gemstones are bought and sold in abundance

Kylix Villas-Best place to find cloth from various civilizations and cultures (See MASK INTERIORS for more)

The Glass Citadel-Houses salesmen of any and all materials you may need, but may come at a high price.

DISCLAIMER
Do not harvest the bones from
sentient beings, dead or alive.
Don't rob any graves, and PLEASE
dont kill anyone for their bones.

## Mask Interiors

Nothing ruins your day quite like a splinter in your cheek or a sore nose, it's important to consider the part of the mask that your face will be the most intimate with throughout the years. The inside.

Any form of breathable fabric can turn a course mask interior into a second thought. I Suggest:

- Pyre Wool

- Kylíxían sílk and Cotton

- Heavy Felt

- Teryxian Down

Additional interior carving may alleriate pinching and general discomfort the weight of the mask may produce. In the following chapter, you'll learn what to ask for to ensure style And comfort.





The mask is yours, but consider the possibility that it may be inherited, and should represent your proud lineage and social standing. Time to get the paint.

## Stripes

- Denotes activity
- Fast thinking
  - Driven

### Vibrant Colors

- Demands attention

- Intimidating



-Multitasking -Specialized -Two families

Clean Eyes

-Highly Observant -Detail Oriented

## Deep Colors

- Thoughtful
- Wise
- Calm

#### Mouth

- Expressive
  - Conversive



## Bright Colors

-Bold Disposition -Outspoken

## Eye Shadow

-Quick Thinking -Dangerous -Alluring





Eye Brows

-Sympathetic -Curious

Mouth Glyphs

-Eloquent -Influential Speaker

## Pastel Colors

- Kindhearted

- Organized

# Full Glyphs

- Phílísophícal

- Highly-Educated





# Eye Glyphs

-Distracted - Seeks Secrets

Half Empty

-Decisive -Unsatisfied - Complex

#### Natural Color

- Survivalist
  - Adept
- Subdued

## Iconography

- Occult
- Enlightened



### Solid Color

- Family Founder
- Old Fashioned
- Quiet



#### Patternless

- Simple
- Driven

## The Markings

With the paint dried and patterns decided, your mask is ready to be carved and personalized further.

You don't need my guidance to carve cool shapes into your mask.

Just stay safe!





There would be little purpose in you reading all of this without giving you the means of making your new mask last.

No matter the material of your mask, maintaining a sanitary interior is tantamout, especially in more strenuous lines of work.

Soaking in Purified Water: Let the cloth interior of the mask soak in boiled/treated/perfumed waters for at least an hour. This will remove any odors incurred by physical labor.

Hand dry, and let sit overnight.

Sanitizing with Alchohol: A convienient method, if not the most effective. Any non-flavored alchohol will work wonders to remove stains and any other contaminents on a mask, but you'll smell like a drunkard.

Maybe this should be a last resort.

Replacing Interior:
Should the interior be grievously
contaminated, refurbishing may
be advised. Any tailor can replace
a cloth lining, but materials such
as wood or metal may need some
form of coating.

I find the former more affordable.

Splinters:

When wooden masks begin to split or crack, splintery protrusions may form. If this aesthetic is not desired, sanding away at the affected area will do the trick.

Cracks on Bone:

If the surface of a bone mask is splitting and cracking, consider an adhesive coating on the area, then apply pressure until dry.

It can't heal on it's own anymore.

#### Rusted Metal:

Chemical treatment may be required to remove rust from the surface, chemicals which any apothecary can provide.

Stone Deterioration: When the stone eventually crumbles, a healthy reapplication of more clay and rock will make it look good as new.

Cracked Glass:
If the visor of your mask gets
cracked, adhesives should mend
this, but a glass-blower should be
sought out.

#### Exorcism:

If you believe your mask may be possessing a curse, or host to a demonic force, Just burn it.

## Taboos

 ${\it T}$ he Etiquette of a mask wearing society

- Wearing a mask atop one's head, except when dining
- II. Sleeping with company, without a mask
- III. Kíssing a mask
- IV. Using a mask as a blunt instrument in battle
- V. Concealing weapons or goods behind one's mask
- VI. Repurposing masks for decoration or otherwise
- VII. Buying or selling a previously owned mask

# Examples

The following pages will show some masks I have designed that best represent their variety, utility, and personality.



### The Mask of Airship Captain Valen-Tielluca

- Wood carved
- Skull replica
- Made from ship planks
- Space made for hat
- Purple Split pattern
- Face insulation

As imposing a mask as the man who commissioned it, this face symbolizes a highly decorated career, a wise leader, and a fearsom enemy to pirates.

#### Pictured below:

Typical Cosmetician's mask, Carved from marble and stained



## The Mask of Cosmetician Yisla of Kylix

- Marble Sculpture
- Cosmetician's mask
- Replica of the Muse
- Sanitary
- Clear Eye pattern
- Smooth Interior
- Confident colors

The idealistic beauty captured in their new face inspires thier client's confidence and ensures they know where to look for fine cosmetics and treatments.

#### Pictured below:

Redecorated Vanguard's Helm Horns of the Family Pet Poet's configuration



## The Mask of Warrior Poet Owca of Sydor

- Smelted Iron
- Beast's horns
- Eye glyphs
- Protective
- Unobstructed speech
- Altered Heirloom

The helmet of a warrior, containing the mind of a poet, constantly adrift in thought, but protected by the battle hardened spirits from whom she inhereted the helmet.

#### Pictured below:

Hybrid mask - My own Chirurgeon shape Repositionable mouth guard



## The Mask of Jeweler Chirurgeon Mira of Kylix (me)

- Blackened wood
- Surgeon's dísk
- Glass visor
- Hair net
- Sanitation seal
- Mouth glyphs

I may seem a bit biased, but this mask has been, and continues to be my greatest accomplishment, It makes me feel proud of my work, getting to wear it every day.



